

Company Profile

FYOU PMEC, excellent in threading and gauging solutions, is one of the leading threading and gauging solutions supplier of API Oil Country Thread Gages, Graphite Electrodes Tread Gages, ANSI/ASME B1.20.1 /ISO 228 /BS 341/DIN 477 Thread Gages, and its measuring instruments in China. FYOU PMEC, Staying in the beautiful and industrial city, Suzhou City, China. Our products were used widely in Oil and Gas, Carbon and Metallurgical, Motor Sport, Aerospace and Defense, and Shipbuilding Industry and so on.

Since building, we do our best introducing the leading products and solutions in the world to China customers, and providing the leading products and solutions for the customers in global

At FYOU PMEC, our goal is to provide our customers with the highest quality threading and gauging solutions, service, and on time delivery available in the industry. We strive to continually upgrade our manufacturing capabilities and improve our technical abilities through continuing education of our employees and implementation of the latest technology. Our motto is FYOU, Just for you, for the customers. It is this kind of service that sets us apart from the competition

We provide the complete line of products or solutions as below:

Tubing/Casing Working/Master /Taper Thread Gauge (Standard: API Spec5B:2017)

Rotary Shouldered Working/Master/Taper Gauge (Standard: API Spec7-2:2017)

SUCKER&POLISHED ROD Working / Master Gauge(Standard: API Spec11B:2017)

Graphite Electrodes Working and Master Gauges (Standard: JIS 7202: 2008)

ANSI/ASME B1.20.1 /ISO 228 /BS 341/DIN 477 Thread Ring &Plug Gauges

Thread Measuring Instrument Solutions

We are one of the whole industry chain of the threading and its gaging, inspection solutions, now, especial in Oilfield. It becomes one of the appointed suppliers for more and more large companies in Oil &Gas Industry and in Machining shop.

Contact US:

Mobile(+86) 13962168423 Tel: (+86) 512 68327593

Email: edwin@szfyou.com WhatsApp /WeChat: (+86) 13962168423

Address: No.350 Wen Chang Road, New &Hi-tech Industrial Development Zone,

JS, China.





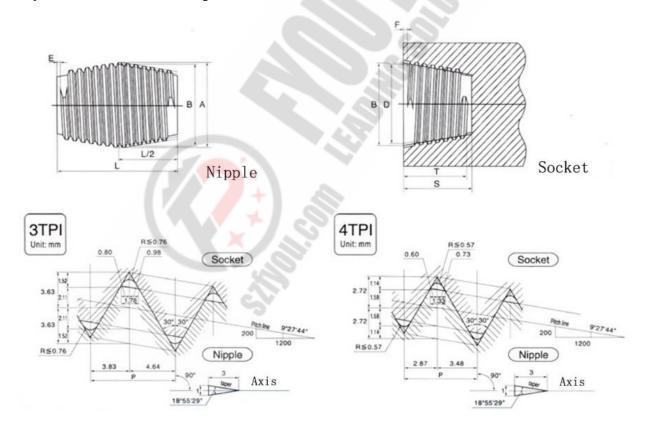


Cylindrical Machined Graphite Electrodes Thread Gages

The graphite electrodes used in steel making are processed with taper internal threads at both ends. They need to be connected through the taper external threads of the graphite electrode joint of the same material. The taper threads must not only firmly connect the two electrodes, but also It must also withstand the passage of strong currents, especially high-power and ultra-high-power electric smelting, which requires higher machining accuracy for the taper threads used for graphite electrode connection.

The graphite electrode thread gauge is the instruments used for the comprehensive measuring of the graphite electrode and the taper thread on the joint. It can efficiently and accurately detect the graphite electrode thread on the spot, ensure that the contact between the electrode and the joint is kept in good condition, and greatly enhance the interchangeability of electrodes produced by different manufacturers.

1. Cylindrical Machined Graphite Electrodes Thread Form and Dimensions







2.1 Graphite Electrodes Comparison list of Socket & Nipple With JIS&IEC&NEMA

Table 1—Comparison list of socket & nipple with JIS & IEC & NEMA (4TPI)

Nominal	Designation	n of jjoint											
dia. of					Nip	ple			Depth of Socket(12)				
electrode	ЛS	Old											
JIS		JIS	Max. d	iamater of	pin(d1)	Ler	ngth of pin	(11)					
IEC			ЛS	IEC	NEMA	JIS	IEC	NEMA	JIS	IEC	NEMA		
NEMA													
75	45T4N	3T4	46.04	46.04	46.04	76.20	76.20	76.20	44.10	44.10	44.10		
100	69T4N	4T4	69.85	69.85	69.85	101.60	101.60	101.60	56.80	56.80	56.80		
130	79T4N	5T4	79. 3 8	79.38	79.38	127.00	127.00	127.00	69.50	69.50	69.50		
150	92T4N	6T4	92.08	92.08	92.08	139.70	139.70	139.70	75.90	75.90	75.90		
175	107T4N	7T4	107.95	107.95	107.95	165.10	165.10	165.10	88.60	88.60	88.60		
200	122T4N	8T4	122.24	122.24	122.24	177.80	177.80	177.80	94.90	94.90	94.90		
225	139T4N	9T4	139.70	139.70	139.70	177.80	177.80	177.80	94.90	94.90	94.90		
250	152T4N	10T4	152.40	152.40	152.40	190.50	190.50	190.50	101.30	101.30	101.30		
300	177T4N	12T4	177.80	177.80	177.80	215.90	215.90	215.90	114.00	114.00	114.00		
350	203T4N	14T4	203.20	203.20	203.20	254.00	254.00	254.00	133.00	133.00	133.00		
350	_	_	_	203.20	203.20	_	304.80	304.80	_	158.40	158.40		
400	222T4N	16T4	222.25	222.25	222.25	304.80	304.80	304.80	158.40	158.40	158.40		
400	222T4L	16T4L	222.25	222.25	222.25	355.60	355.60	355.60	183.80	183.80	183.80		
450	241T4N	18T4	241.30	241.30	241.30	304.80	304.80	304.80	158.40	158.40	158.40		
450	241T4L	18T4L	241.30	241.30	241.30	355.60	355.60	355.60	183.80	183.80	183.80		
500	269T4N	20T4	269.88	269.88	269.88	355.60	355.60	355.60	183.80	183.80	183.80		
500	269T4L	20T4L	269.88	269.88	269.88	457.20	457.20	457.20	234.60	234.60	234.60		
550	298T4N	22T4	298.45	298.45	298.45	355.60	355.60	355.60	183.80	183.80	183.80		
550	298T4L	22T4L	298.45	2 98.45	298.45	457.20	457.20	457.20	234.60	234.60	234.60		
600	317T4N	24T4	317.50	317.50	317.50	355.60	355.60	355.60	183.80	183.80	183.80		
600	31 <i>7</i> T4L	24T4L	317.50	317.50	317.50	457.20	457.20	457.20	234.60	234.60	234.60		
650	355T4N	26T4	355.60	355.60	355.60	457.20	457.20	457.20	234.60	234.60	234.60		
650	355T4L	26T4L	355.60	355.60	355.60	558.80	558.80	558.80	285.40	285.40	285.40		
700	374T4N	28T4	374.65	374.65	374.65	457.20	457.20	457.20	234.60	234.60	234.60		
700	374T4L	28T4L	374.65	374.65	374.65	558.80	558.80	558.80	285.40	285.40	285.40		
750	_	30T4	406.40	_		508.00	_	_	260.00		-		
750	_	_	_	406.40	406.40	_	584.20	584.20	_	310.80	310.80		
750	406T4N	30T4L	406.40	406.40	406.40	609.60	609.60	609.60	310.80	310.80	310.80		





2.2 Graphite Electrodes Comparison list of Socket & Nipple With JIS&IEC&NEMA

Table 2—Comparison list of socket & nipple with IIS & IEC & NEMA (3TPI)

Units: mm	Units: mr	n
-----------	-----------	---

Table 2	-comparison	1 11St 0	socket & nipple with JIS & IEC & NEMA (31P1) Units: mm										
Nominal	Designation	of jjoint											
dia. of					Niţ		Depth of Socket(12)						
electrode	JIS	Old											
JIS		ЛS	Max. d	iamater of	pin(d1)	1) Length of pin (11)							
IEC			JIS	IEC	NEMA	JIS	IEC	NEMA	JIS	IEC	NEMA		
NEMA													
225	139T3N	9T3	139.70	139.70	139.70	203.20	203.20	203.20	107.60	107.60	107.60		
250	155T3N	10T3	155.57	155.57	155.57	220.00	220.00	220.00	116.00	116.00	116.00		
300	177T3N	12T3	177.16	177.16	177.16	270.90	270.90	270.90	141.50	141.50	141.50		
350	215T3N	14T3	215.90	215.90	215.90	304.80	304.80	304.80	158.40	158.40	158.40		
350	215T3L	14T3L	215.90	215.90	215.90	355.60	355.60	355.60	183.80	183.80	183.80		
400	215T3N	14T3	215.90	215.90	215.90	304.80	304.80	304.80	158.40	158.40	158.40		
400	215T3L	14T3L	215.90	215.90	215.90	355.60	355.60	355.60	183.80	183.80	183.80		
400	241T3N	16T3	241.30	241.30	241.30	338.70	338.70	33 8.70	175.30	175.30	175.30		
400	241T3L	16T3L	241.30	241.30	241.30	355.60	355.60	355.6	183.80	183.80	183.80		
450	241T3N	16T3	241.30	241.30	241.30	338.70	338.70	338.70	175.30	175.30	175.30		
450	241T3L	16T3L	241.30	241.30	241.30	355.60	355.60	355.60	183.80	183.80	183.80		
450	_	18T3	273.05		273.05	355.60	()-	355.60	183.80	_	183.80		
450	_	18T3L	273.05	<u> </u>	_	457.20		_	234.60	_	234.60		
500	273T3N	18T3	273.05	273.05	273.05	355.60	355.60	355.60	183.80	183.80	183.80		
500	273T3L	18T3L	273.05	273.05	273.05	457.20	457.20	457.20	234.60	234.60	234.60		
550	273T3N	18T3	273.05	_	273.05	372.60	_	355.60	183.80	_	183.80		
550	_	18T3L	283.05	_	273.05	457.20	_	457.20	234.60	_	234.60		
550	298T3N	20T3	298.45	7	298.45	372.60	_	372.60	192.20	_	192.20		
550	298T3L	20T3L	298.45	298.45	298.45	457.20	457.20	457.20	234.60	234.60	234.60		

3.1 Classification of Measuring Instruments

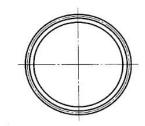
M	easuring item	Taper thread gauge	Instrument			
Coaltot	Taper thread angle	Dlug gouge	The dial gauge specified			
Socket	Pitch diameter	Plug gauge	The hand targue wrong			
NT:1-	Taper thread angle	D:	The hand torque wrench			
Nipple	Pitch diameter	Ring gauge	Set block gauge			

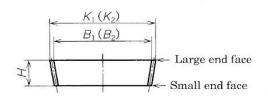


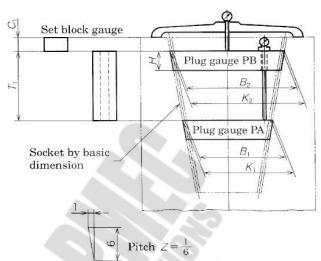




3. 2 Cylindrical Machined Graphite Electrodes Thread Plug Gages








Shape of plug gauge

Combination of plug gauges







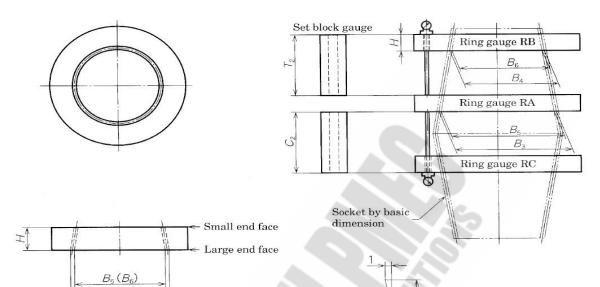
Small End Face Working Plug Gages







3. 3 Cylindrical Machined Graphite Electrodes Thread Ring Gages



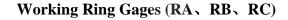
Shape of ring gauge

Combination of ring gauges

Pitch $Z = \frac{1}{6}$



 $B_3(B_4)$





Working Ring Gages and Nipple





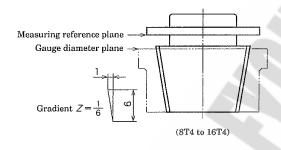


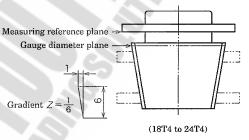
3. 4 Cylindrical Machined Graphite Electrodes Thread Master Gages

Table 5-1 Shape of taper thread master gauge, dimensions and tolerances thereon (4TPI)

Unit: mm

T T	Major diameter at gauge diameter plane		Pitch diameter at gauge diameter plane		Included angle (half angle)		Pitch of thread			aper	Distance from gauge diameter	
Dimen- sion	Toler- ance	Dimen- sion	Toler- ance	I Angle I		Dimen- sion	Tolerance on single pitch	Tolerance on cumulative pitch	Angle	Toler- ance	plane to measuring reference plane	
122.238		119.078	±0.020	30°	-L-71	6.350		+0.013		+1'20"	10	
139.700		136.540			-L- /			1.0.013		0		
152.400	+0.060	149.240			401		±0.010	9°27'42 ±0.020 (1/6)		+1'00"	86.2 ^{a)}	
177.800	±0.050	174.640 200.040									10	
203.200									9°27'44" (1/6)		67.15 ^{a)}	
222.250		219.090										
241.300		238.140			0							
269.880	+0.060	266.720	+0.025								10	
298.450	±0.000	295.290	⊥0.023									
317.500		314.340										
1: 1: 1: 2: 2: 2: 2:	22.238 39.700 52.400 77.800 03.200 22.250 41.300 69.880 98.450 17.500	22.238 39.700 52.400 77.800 03.200 22.250 41.300 69.880 98.450 17.500 22.250	$\begin{array}{c ccccccccccccccccccccccccccccccccccc$	$\begin{array}{c ccccccccccccccccccccccccccccccccccc$	22.238 39.700 52.400 77.800 03.200 22.250 41.300 69.880 98.450 119.078 149.240 174.640 200.040 219.090 41.300 69.880 98.450 175.200 266.720 295.290 314.340 20.025	$\begin{array}{c ccccccccccccccccccccccccccccccccccc$	22.238 39.700 52.400 77.800 03.200 200.040 219.090 41.300 69.880 98.450 17.500 18.100 19.1000 19.10000 19.100000 19.10000 19.10000 19.10000 19.10000 19.10000 19.10000 19.100000 19.10000 19.100000 19.100000 19.100000 19.10000000 19.1000000					











Thread Master Ring Gages

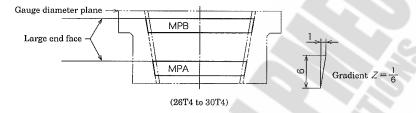
Tel/Fax: +86 512-68327593 Mobile:+86 139 6216 8423



Table 5-2 Shapes of taper thread master gauge (divided type), dimensions and tolerances thereon (4TPI)

Unit: mm

Designa- tion of thread	Type of gauge diameter at gauge diameter plane gauge diameter plane				ed angle angle)	Pitch of thread			1/2 of	taper	Distance from gauge diameter		
inread		Dimen- sion	Toler- ance	Dimen- sion	Toler- ance	Angle	Toler- ance	Dimen- sion	Tolerance on single pitch	Tolerance on cumulative pitch	Angle	Toler- ance	plane to large end face
26T4	MPA	309.667		306.507	07 57 ±0.025	30°	±8′	6.350	±0.010	±0.018	9°27'44" (1/6)	+1'00"	137.800
	MPB	352.267]	349.107									10
28T4	MPA	328.717	+0.000	325.557									137.800
	MPB	371.317	±0.060	368.157									10
30T4	MPA	360.467		357.307 399.907	+0.020		10/]		1.0.000	020		137.800
	MPB	403.067			±0.030		±10'			±0.020			10







Working Plug Gage VS Master Ring Gage

Working Ring Gage VS Master Plug Gage

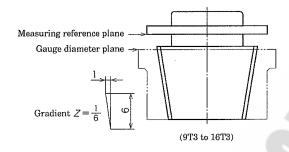


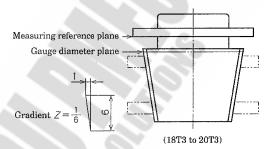



Table 5-3 Shapes of taper thread master gauge, dimensions and tolerances thereon (3TPI)

Unit: mm

Designa- tion of thread	Major diameter at gauge diameter plane		Pitch diameter at gauge diameter plane		Included angle (half angle)		Pitch of thread			1/2 of	taper	Distance from gauge diameter
	Dimen- sion	Toler- ance	Dimen- sion	Toler- ance	Angle	Toler- ance	Dimen- sion	Tolerance on single pitch	Tolerance on cumulative pitch	Angle	Toler- ance	plane to measuring reference plane
9T3	139.700		135.488	±0.020				-				
10T3	155.575	±0.050	151.363		土7′					+1'20"		
12T3	177.165		172.953				8.467		±0.013 ±0.018	9°27'44" (1/6)	0	
14T3	215.900		211.688		30°			±0.010				10
16T3	241.300	+0.060	237.088	+0.026	±0.025							
18T3	273.050	±0.060	268.838	± 0.025		±8′					+1'00"	
20T3	298.450		294.238								0	







Thread Master Ring Gages



Thread Master Plug Gauge





4. Calibration Certificates

- 4.1 All the Working and Master Gages will come with calibration certificates issued by our manufacturers. The following item shall be included in the report if necessary.
- a) Number of the Standard and Name;
- b) Measurement day and Measurment environment;
- c) Product number of socket
- d) Angle of taper thread of socket
- e) Pitch diameter of taper thread of socket
- f) Product name of Nipple
- g) Angle taper thread of nipple
- h) Pitch diameter of taper thread of nipple
- i) Other special instruction as your request.
- 4.2. Also, if requested, we would like to support you to do the calibration by the NIM (Beijing, National Institute of Metrology, China), Please refer as below sample:







Request of the Quotation

If you have any request or questions please contact us freely as below:

E-mail: <u>edwin@szfyou.com</u> Mobile: + 86 139 6216 8423

WhatsApp / We Chat: + 86 139 6216 8423

